
### THE LAWN IS DEAD...



#### **NOW WHAT?**

Deva Luna EarthCare Landscaping 408-871-2792

# SANTA MONICA DEMONSTRATION garden/garden



Traditional Garden

Sustainable Garden



# TRADITIONAL GARDEN ESTABLISHED



## SUSTAINABLE GARDEN ESTABLISHED



## Sustainable compared to Traditional:

- 1/10 of the water
- ½ of the maintenance labor
- 3/5 of the green waste
- Increased habitat
- Lowered pollution

To view online:

http://www.smgov.net/Departments/OSE/Categories/ Landscape/Demonstration Gardens.aspx

#### **Annual Comparison**





garden/garden in Santa Monica

## STYLES & INTERPRETATIONS

- California Native
- Asian/Japanese
- Modern/Contemporary
- English Cottage Garden
- Formal/European/Italian/French
- Mediterranean
- Eclectic



Design: Patricia St. John, Installation: EarthCare Landscaping



Photo: Deva Luna



Design and Installation: Erin Dougherty/Native Revival




Photo and Design: Stephanie Morris, Installation: EarthCare Landscaping



Photo: Deva Luna , Installation: EarthCare Landscaping



Design: Stephanie Morris Installation: Curtis Horticulture Photo: Deva Luna



Design: Vijaya Gajjala Installation: EarthCare LS



Photo: Deva Luna



Design: Patricia St. John, Photo: Laura Schaub



Photo: Laura Schaub



Design: Annaloy Nickum, Installation: EarthCare Landscaping



Design: Cheryl Renshaw, Installation: EarthCare Landscaping, Photo: Deva Luna

## LOTS OF IDEAS

- Children's Garden
- Fairy Garden
- Butterfly Garden
- Water Garden
- Habitat Garden
- Bird Watching Garden
- Sculpture Garden



# CHILDREN'S GARDEN



Design: Maureen Decombe , Installation: EarthCare Landscaping

Photo: Deva Luna

### LAMB'S EAR DEFINES EDGE OF PLAY YARD



Design: Patricia St. John, Installation: SamScaping



Photo: Deva Luna

## **BUTTERFLY GARDEN**







Photo & Design: Owen Dell, County Landscapes

## HABITAT GARDEN



# WATER ATTRACTS BIRDS



## **SEASONAL BIRDBATH IN STONE**

### GARDEN SCULPTURES

- Focal point
- Purchased or home made
- Formal or informal
- Showcase your style
- Whimsical
- Natural







## Sculpture hidden in corners



**Driftwood snake sliding through Ceanothus** 



Taming an overgrown Juniper



# **Beauty in the Natural World**



# A Sculptural Fence



#### & MORE IDEAS

- Edible Garden
- Herb Garden
- Cutting Flower Garden
- Zen Meditation Garden
- Feng Shui Garden
- Cactus/Desert Garden
- Rock Garden



# EDIBLE GARDEN

Photo: Deva Luna, Installation: EarthCare



Design: Maureen Decombe, Installation: EarthCare Landscaping

#### RAISED BEDS IN FRONT YARD




# EDIBLE LANDSCAPING



#### MEDITATION GARDEN




Design & Photo: Laura Schaub



# CACTUS GARDEN

#### "LAWN" SUBSTITUTES



## Herbs, Groundcovers, Meadows



## MIXED HERB LAWN

#### **SUITABLE HERBS**

#### Chamomile

- Wooly Thyme
- Creeping Thyme
- Corsican Mint
- Yerba Buena
- Yarrow



Design: Cheryl Renshaw



Design & Photo: Stephanie Morris

## **YARROW LAWN**



# Yarrow



# Armeria



Design & Photo: Deva Luna Installation: EarthCare Landscaping

# MEADOWS



#### "NO MOW" GRASSES

- Seasonal changes
- Flowers sway in the breeze
- Some can be moved as a traditional lawn
- Can be weed whacked annually
- Provide habitat for birds, butterflies
- Can be interplanted with wildflowers



# RED FESCUE



# String trimming to renew meadow

# **Running Grasses**

■ Red Fescue Festuca rubra

■ Dune Sedge Carex pansa

Foothill Sedge Carex praegracilis

Idaho Fescue Festuca idahoensis

# **Bunching Grasses**

■ Berkeley Sedge Carex divulsa

California Fescue Festuca californica

June Grass Koeleria macrantha

Purple Needle Grass Nasella pulchra

Leafy Reed Grass Calamogrostis foliosa



#### **NATIVE SOD NOW AVAILABLE**



Design: Middlebrook Gardens Photo: Stephanie Morris

#### FESTUCA OCCIDENTALIS



Design& Installation: Erin Dougherty Photo: Deva Luna

# BERKELEY SEDGE



Design & Installation: Erin Dougherty Photo: Laura Gardner

# Berkeley Sedge after haircut



Design & Photo: Agi Kehoe

# Berkeley Sedge with Wildflowers



#### **CAREX PANSA**

Design: Agi Kehoe Installation: EarthCare Landscaping



### **ECO-LAWN**





Unmowed – about 6" tall. Winter brown



Design: Agi Kehoe Photo: Deva Luna

#### WILDFLOWERS IN MEADOWS

#### **ESTABLISHING A MEADOW**

- Relaxed attitude around perfection/change
- Decide on type of grass
- Mixed with flowers?
- Transplants or seed?
- Pre-germination of existing weed seeds
- Weeding important until established

# **MEADOW PROGRESSION**




Design: Stephanie Morris, Installation: EarthCare Landscaping

Photos: Deva Luna


#### FIRST YEAR



#### SECOND YEAR



## **THIRD YEAR**



# **FOURTH YEAR**


### 6 steps to designing your new space

- 1. Lay out paths (hose, flags, rocks, whatever). Natural circulation patterns. Allow for maintenance paths
- 2. Divide and conquer! Now the new (smaller) areas are divided by the paths
- 3. Place larger items trees/shrubs for shade or screening
- 4. Place "accents" to create good views (boulders, dramatic plants, sculpture, birdbaths, benches, pots, etc.)
- 5. Put colorful perennials near walkways, the entry, sidewalks, etc.
- 6. Fill in the other areas with low, spreading plants like low Sages, Coyote Bush, Ceanothus, etc. Make sure to give these spreaders the space they need!

# DROUGHT TOLERANT **GROUND COVERS**



# Manzanita (Arctostaphylos)



Design: Sherri Osaka Photo: Deva Luna

# **Beach Strawberry Ground Cover**



Design & Photo: Sherri Osaka

Installation: EarthCare Landscaping

# California Lilac (Ceanothus)



## Salvia 'Bee's Bliss'

Design: Stephanie Morris Installation: Curtis Horticulture

# NOW, HOW DO YOU ACTUALLY REMOVE IT?

# **THIRSTY LAWN -- BEFORE**



# AFTER: NATURAL FRONT YARDS



# STEP BY STEP IN PICTURES




# Scalped lawn (optional)



# Cut back the edges near hardscape



Cut back the edges and make a mound with the extra soil



# **Examples of natural looking mounds**




# Smother grass with paper



Delivery of "Arbor Chips" on top of paper





Space plants for ultimate growth



Planting "pocket" in mulch



# Scuff or open root balls, Add mycorrhyzae



# Drip irrigation



# **Expandable drip irrigation**



# Dry creek rough grading



Dry creek and two colors of mulch



Natural Front Yard one year after planting





### **Six months later**



Newly planted Oct. '09



Natural Front Yard two years after planting







Same yard three years after planting

### RESOURCES

<u>www.valleywater.org</u> **Santa Clara Valley Water District offers rebates** 

www.naturalfrontyards.com

EarthCare's low-cost front lawn replacement

www.goingnativegardentour.org

**Going Native Garden Tour - April** 

www.cnps.org

**California Native Plant Society** 

www.landscapestandards.com

A wiki site for Sustainable Landscaping with lists of professionals and pictures

